# LEDone®

Date: Location:		
Product:	Project:	
Quantity:	Catalog #·	

## **LED Exit Sign Series**



## **FEATURES**

- 120V or 277V AC input
- UL 924 listed for damp locations (DL)
- This product is Title 20 compliant
- Canopy included
- Long lasting LEDs
- Easy installation and maintenance
- 50,000 hours lifetime

## SUITABLE APPLICATIONS

- Stairways
- Hallways
- Doorways
- Bathrooms
- Corridors

#### SPECIAL ORDER:

• Red / White

#### **CONSTRUCTION:**

High impact UV stabilized flame rated thermoplastic housing (UL94 V-0) Nickel Cadmium (Ni-Cad) battery meets UL 90-minute emergency lighting requirement. Test switch and AC-On indicator included.

#### WARRANTY:

2-year limited warranty. Actual performance may differ as a result of end-user environment and application.

## **ELECTRICAL:**

Available as 120V/277V AC input. 0°C to 40°C, 32°F to 104°F

#### **INSTALLATION & MOUNTING:**

Wall, ceiling or end mount capabilities.



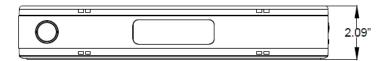
MODEL NUMBER	WATTAGE	EMERGENCY WATT	BATTERY
LOC-EXIT-1.2WGLW	1.2W	0.36W	Ni-cad 1.2V/0.9Ah


## **LED Exit Sign Series**

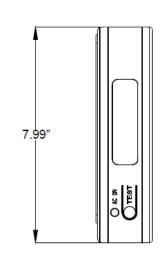
# LEDone®

Series	Wattage	Letter Color	Color
LOC-EXIT	1.2W	GL = Green Letters	W = White Base

# MEASUREMENTS







MODEL	QUANTITY	WEIGHT	UPC CODE
LOC-EXIT-1.2WGLW	1	2.50 lbs	00815586029808